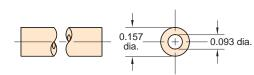
# **CLIPPARD HOSE & TUBING**

JRT1-0503-□-

5/32" O.D. 95D Urethane Tubing Flexible, durable ether based tubing



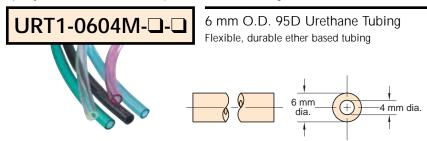


Working Range: 0 to 105 psig at 100°F Maximum 120°F

Static Burst Pressure: Over 500 psig at 70°F Color: Solid: Black, gray, orange, red, white Translucent: Blue, clear, green, red, yellow

Lengths Available: 50 and 500 feet Note: Designed for use with push-in fittings.

Specify color on order, and use full product number (including code letters for color) as shown in Price List. If no color is specified, clear will be furnished.



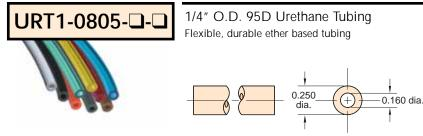
Working Range: 0 to 105 psig at 100°F Maximum 120°F

Static Burst Pressure: Over 450 psig at 70°F

Color: Solid: Black

Translucent: Blue, clear, green, red Lengths Available: 50 and 500 feet Note: Designed for use with push-in fittings.

Specify color on order, and use full product number (including code letters for color) as shown in Price List. If no color is specified, clear will be furnished.

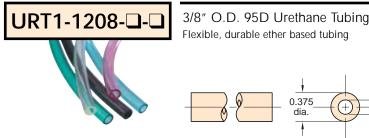


Working Range: 0 to 105 psig at 100°F Maximum 120°F Static Burst Pressure: Over 450 psig at 70°F

Color: Solid: Black, gray, orange, red, white Translucent: Blue, clear, green, red, yellow

Lengths Available: 50 and 500 feet Note: Designed for use with push-in fittings.

Specify color on order, and use full product number (including code letters for color) as shown in Price List. If no color is specified, clear will be furnished.



Working Range: 0 to 105 psig at 100°F Maximum 120°F

Static Burst Pressure: Over 440 psig at 75°F

Color: Solid: Black

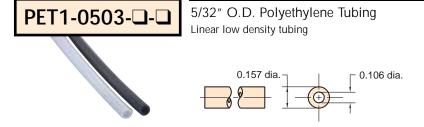
Translucent: Blue, clear, green, red Lengths Available: 50 and 500 feet Note: Designed for use with push-in fittings.

Specify color on order, and use full product number (including code letters for color) as shown in Price List. If no color is specified, clear will be furnished.

0.245 dia.

0.375

dia



Working Range: 0 to 105 psig at 100°F Maximum 120°F

Static Burst Pressure: Over 540 psig at 75°F

Colors: Solid: Black or Natural Lengths Available: 50 and 500 feet

Bend Radius: 1/2"

Note: Designed for use with push-in fittings.

Specify color on order, and use full product number (including code letters for color) as shown in Price List. If no color is specified, natural will be furnished.